PeopleSoft User Group

April 10, 2013
Finance Impact Department

User Group Agenda

- Statement of Cash Flows
- New PS Queries available
- Making Audit Adjustments in both SN & PS
- Changes to PeopleSoft year-end close rules

Statement of Cash Flows

- Introduced end of March
- A report with several tabs
 - Instructions
 - User Input
 - Data Worksheet
 - Report

User Input Tab

ш Д						- 12				
_ ^		-	D			· ·		1		
Note: en	tries in the below fields will override system-generated amounts									
appearin	ng in the Investing and Financing sections of the Statement of Cash	Č .	Period Ending: Decemb	er 31, 2012						
Flows. F	or entries made in fields corresponding to items highlighted in gre	en								
below, n	nake sure the net of the entries agrees with the system-generated			2012			2011			
amounts			Operating Fund Capital Fund		Endowment Fund	Operating Fund	Endowment Fund			
dillounts			Operating rand	Capital I alia	Endownient i did	Operating rand	Capital Fund	Endownient rana		
Line 1	Cash Contributions Restricted for LT Purposes this year	C9								
Line 2	Cash Income Reinvested for LT Purposes new this year	C10			43	37		**		
Line 2	Cash income kernvested for Li Purposes new this year	CIU			9	15		3		
			2012			2011				
	(Enter positive numbers only in this section)		Operating Fund	Capital Fund	Endowment Fund	Operating Fund	Capital Fund	Endowment Fund		
Line 3	Gross Proceeds From Sale of Investments	C16					48			
Line 4	Gross Purchases of Investments	C17								
Line 5	Gross Proceeds from the Sale of Property and Equipment	C18								
Line 6	Gross Purchases of Property and Equipment	C19			\					
Ellic o	Gross Farenases of Fraperty and Equipment	C20								
		020			<u> </u>		<u> </u>			
			2012		2011					
			Operating Fund	Capital Fund	Endowment Fund	Operating Fund	Capital Fund	Endaumant Fund		
		C24	Operating Fund	Capital Fulla	Endowment Fund	Operating Fund	Capital Fullu	Endowment Fund		
Line 7	Proceeds from Borrowing (Enter Positive Numbers)	de de la companya del companya de la companya del companya de la c			93	*		4		
Line 8	Notes Payable Curtailments (Enter Negative Numbers)	C25				4				
1										
ā .	TRANSFERS - Gross Values Each Direction		If Cells below are "red"	, the Transfers are no	t in balaince.					
Line 9	Transfers IN (Enter Positive Numbers)	C28								
Line 10	Transfers OUT (Use Negative Numbers)	C29								
			La company of the same	3 10						
	INTER-FUND LOANS - Gross Values Each Direction		If Cells below are "red"	, the Loans are not in	balaince.					
Line 9	Loan Values to the fund this year (Positive Numbers)	C32			THE RESERVE AND ADDRESS OF THE PERSON NAMED IN COLUMN TWO IN COLUMN TO THE PERSON NAMED IN COLUM			12		
Line 10	Loan Values from the fund this year (Negative Numbers)	C33				*		3		
Line 10	acon raises from the fond this year (negative numbers)	555						2		
6										

Statement of Cash Flows

- Recent Changes
 - Added instructions to user input sheet
 - Clarified language in transfers section of user input sheet

New PS Queries available

Year End Queries

LC_YE_CLOSING_JOURNALS_DETAIL

LC_YE_ACCT_BALANCE _COMPARISON

For Recently Converted Councils

Audit Adjustments

- AA Entries in Scoutnet
 - Contact your conversion specialist for fiscals access
- Adjustments after year end close in PeopleSoft
 - Refer to user guide section 7.5
 - Open period 12
 - Undo year end process
 - Enter CA or AA journal entries
 - Reclose fiscal year

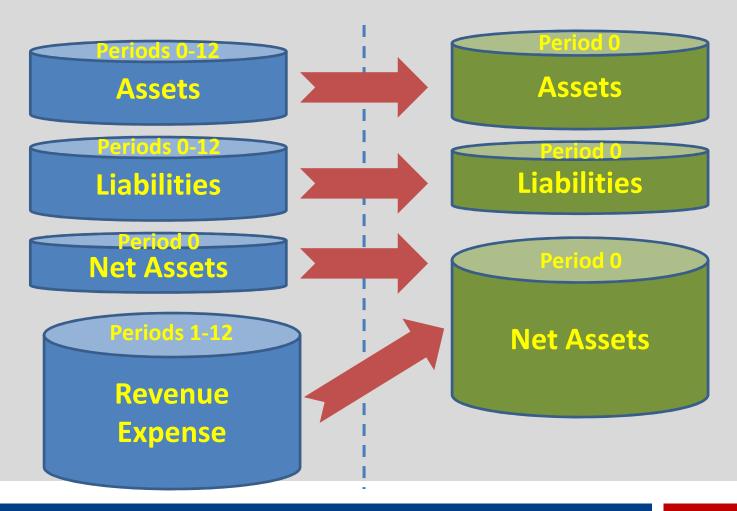
Funds 2 & 3 Unrestricted Net Asset Accounts

- Council Reported Issues
 - Fund 2 and 3 unrestricted net asset account balances do not match Scoutnet balances
 - Fund 2 and 3 unrestricted net assets class totals
 match Scoutnet totals
 - In PeopleSoft, some unrestricted net asset accounts have balances with project codes that no longer exist

PeopleSoft Unrestricted Net Asset Closing Rules

- Business rule change in PeopleSoft
- Closing rules do not retain project codes in Fund 2 and 3 for unrestricted net assets
- As a result of historical data conversion (2007-2011) related entries, some net asset accounts may have balances with project codes that no longer exist.

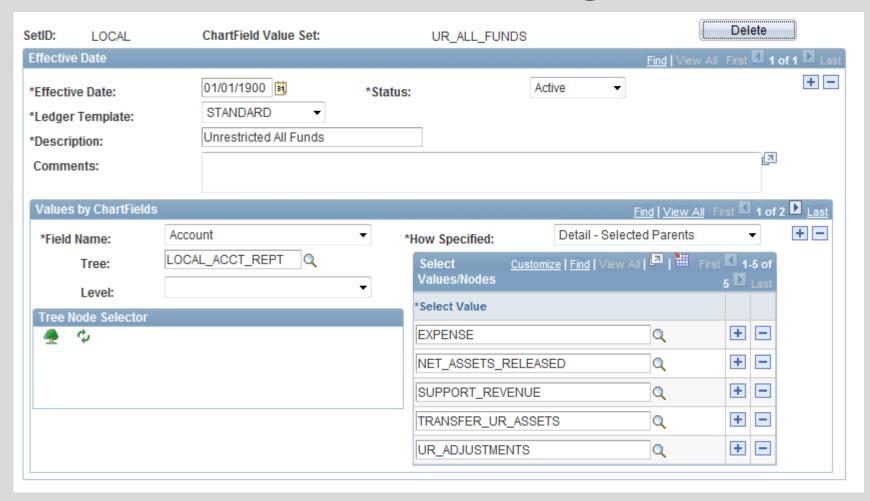
What Happens



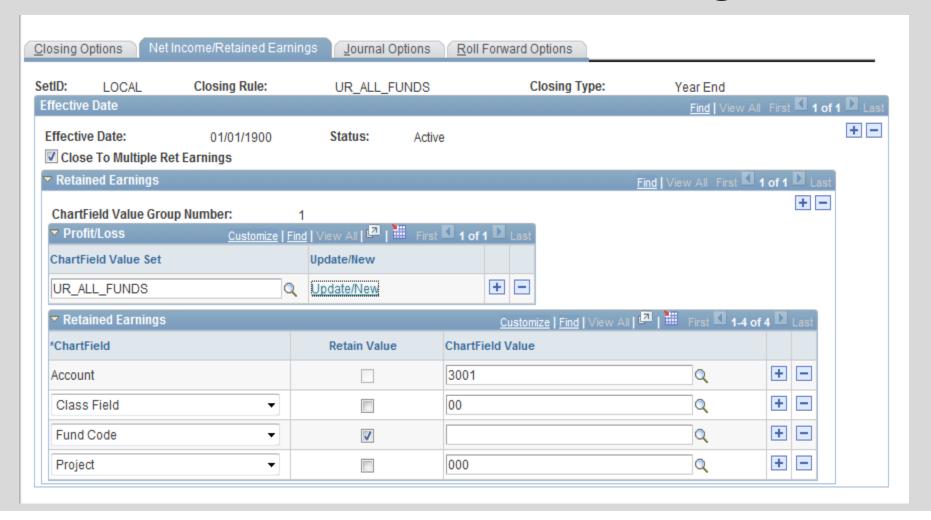
PeopleSoft Closing Rules



Unrestricted Closing Rules



Unrestricted Net Assets Closing Rules



Year End Journal Entry Example

Journal Header Status	Budget Checking Header Status	<u>Ledger</u> Group	Source	Currency Code	Journal Total Lines	Journal Total Debits	Journal Net Statistical Units	<u>Description</u>
Posted	Valid	ACTUALS	<u>YE</u>	USD	3	0	0	YEUR ALL FUNDS
<u>Posted</u>	<u>Valid</u>	<u>ACTUALS</u>	<u>YE</u>	<u>USD</u>	214	12142764.78	0	YEUR ALL FUNDS
<u>Posted</u>	Valid	<u>ACTUALS</u>	<u>YE</u>	<u>USD</u>	<u>520</u>	1742404.56	0	YEUR ALL FUNDS
<u>Posted</u>	<u>Valid</u>	<u>ACTUALS</u>	<u>YE</u>	<u>USD</u>	4	120080	0	YE LEG BEQ PERM
<u>Posted</u>	<u>Valid</u>	<u>ACTUALS</u>	<u>YE</u>	<u>USD</u>	4	1050	0	YE SPEC EVENTS RESTRICT
<u>Posted</u>	<u>Valid</u>	<u>ACTUALS</u>	<u>YE</u>	<u>USD</u>	<u>22</u>	<u>110131.3</u>	0	YE OTH DIR CONT RESTRIC
<u>Posted</u>	Valid	<u>ACTUALS</u>	<u>YE</u>	<u>USD</u>	4	53258.08	0	YE OTH DIR CONTR PERM
<u>Posted</u>	Valid	<u>ACTUALS</u>	<u>YE</u>	<u>USD</u>	22	41640.51	0	YEINV INCOME RESTRICT
<u>Posted</u>	Valid	<u>ACTUALS</u>	<u>YE</u>	<u>USD</u>	<u>6</u>	10152	0	YE CAP CMPN RESTRICTED
<u>Posted</u>	Valid	<u>ACTUALS</u>	<u>YE</u>	<u>USD</u>	7	507239.18	0	YEINV GAINS LOSS PERM
<u>Posted</u>	Valid	<u>ACTUALS</u>	<u>YE</u>	<u>USD</u>	4	1262.9	0	YE FOUND TRUST RESTRICT
<u>Posted</u>	<u>Valid</u>	<u>ACTUALS</u>	<u>YE</u>	<u>USD</u>	3	<u>24146</u>	0	<u>YE FOS RESTRICTED</u>

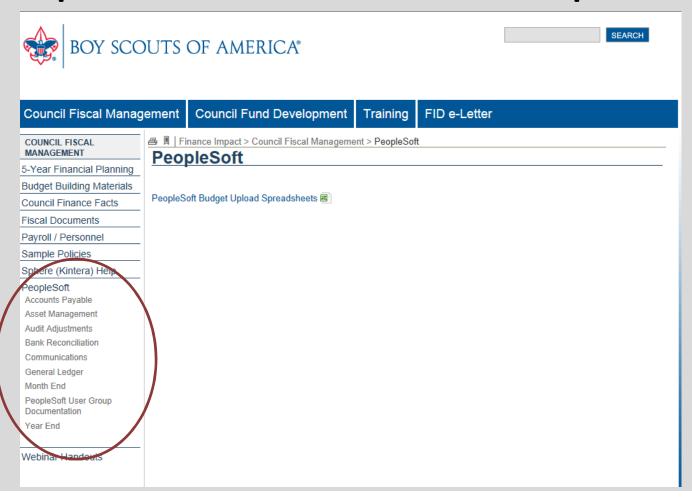
Fund 2 Closing Journal Entry

2012 YE00315885 12/31/2012 3/12/2013 YE UR_ALL_FUNDS Contributions-Capital Campaign"2 4101 90 007 3522878.8 2012 YE00315885 12/31/2012 3/12/2013 YE UR_ALL_FUNDS CONTributions-Capital Campaign"2 4101 90 007 3522878.8 2012 YE00315885 12/31/2012 3/12/2013 YE UR_ALL_FUNDS CONTributions-Capital Campaign"2 4101 90 007 3522878.8 2012 YE00315885 12/31/2012 3/12/2013 YE UR_ALL_FUNDS Prov for Disc FV-Capital Cmpg 2 4153 90 007 1783.94 2012 YE00315885 12/31/2012 3/12/2013 YE UR_ALL_FUNDS Prov for Disc FV-Capital Cmpg 2 4158 90 098 28694.15 2012 YE00315885 12/31/2012 3/12/2013 YE UR_ALL_FUNDS Prov for Disc FV-Capital Cmpg 2 4158 90 098 28694.15 2012 YE00315885 12/31/2012 3/12/2013 YE UR_ALL_FUNDS Accretion Disc FV-Capital Cmpg 2 4158 90 098 82694.15 2012 YE00315885 12/31/2012 3/12/2013 YE UR_ALL_FUNDS Accretion Disc FV-Capit Cmpg 2 4154 90 007 -38210.3 2012 YE00315885 12/31/2012 3/12/2013 YE UR_ALL_FUNDS Investment Income 2 6501 90 009 64.55 2012 YE00315885 12/31/2012 3/12/2013 YE UR_ALL_FUNDS Investment Income 2 6501 90 000 64.55 2012 YE00315885 12/31/2012 3/12/2013 YE UR_ALL_FUNDS Investment Income 2 6661 90 000 12/382.8 2012 YE00315885 12/31/2012 3/12/2013 YE UR_ALL_FUNDS Gain-Sale of Fixed Assets 2 6906 90 000 12/38.8 2012 YE00315885 12/31/2012 3/12/2013 YE UR_ALL_FUNDS Gain-Sale of Fixed Assets 2 6906 90 000 537.20 2012 YE00315885 12/31/2012 3/12/2013 YE UR_ALL_FUNDS Gain-Sale of Fixed Assets 2 6906 90 000 -3747.4 2012 YE00315885 12/31/2012 3/12/2013 YE UR_ALL_FUNDS Gain-Sale of Fixed Assets 2 6906 90 000 -3747.4 2012 YE00315885 12/31/2012 3/12/2013 YE UR_ALL_FUNDS Gain-Sale of Fixed Assets 2 6906 90 000 -3747.4 2012 YE00315885 12/31/2012 3/12/2013 YE UR_ALL_FUNDS Gain-Sale of Fixed Assets 2 6906 90 000 -3747.4 2012 YE00315885 12/31/2012 3/12/2013 YE UR_ALL_FUNDS Gain-Sale of Fixed Assets 2 6906 90 000 -3747.4 2012 YE00315885 12/31/2012 3/12/2013 YE UR_ALL_FUNDS Gain-Sale of Fixed Assets 2 6906 90 000 -3747.4 2012 YE00315885 12/31/2012 3/12/2013 YE UR_ALL_FUNDS Gain-Sale of Fixed												
2012 YE00315885 12/31/2012 3/12/2013 YE UR_ALL_FUNDS Contributions-Capital Campaigr 2 4101 90 098 0.64 2012 YE00315885 12/31/2012 3/12/2013 YE UR_ALL_FUNDS Contributions-Capital Campaigr 2 4101 90 098 0.64 2012 YE00315885 12/31/2012 3/12/2013 YE UR_ALL_FUNDS Prov for Disc FV-Capital Cmpg 2 4153 90 007 1783.94 2012 YE00315885 12/31/2012 3/12/2013 YE UR_ALL_FUNDS Prov for Disc FV-Capital Cmpg 2 4153 90 098 28694.18 2012 YE00315885 12/31/2012 3/12/2013 YE UR_ALL_FUNDS Prov for Disc FV-Capital Cmpg 2 4153 90 098 28694.18 2012 YE00315885 12/31/2012 3/12/2013 YE UR_ALL_FUNDS Accretion Disc FV-Capital Cmpg 2 4154 90 007 38210.33 2012 YE00315885 12/31/2012 3/12/2013 YE UR_ALL_FUNDS Accretion Disc FV-Capit Cmpg 2 4154 90 007 38210.33 2012 YE00315885 12/31/2012 3/12/2013 YE UR_ALL_FUNDS Investment Income 2 6601 90 000 64 55 2012 YE00315885 12/31/2012 3/12/2013 YE UR_ALL_FUNDS Investment Income 2 6601 90 000 23782.87 2012 YE00315885 12/31/2012 3/12/2013 YE UR_ALL_FUNDS Unrealized Gains 2 6651 90 000 11223.88 2012 YE00315885 12/31/2012 3/12/2013 YE UR_ALL_FUNDS Gain-Sale of Fixed Assets 2 6906 90 000 12/23 2012 YE00315885 12/31/2012 3/12/2013 YE UR_ALL_FUNDS Gain-Sale of Fixed Assets 2 6906 90 000 537.20 2012 YE00315885 12/31/2012 3/12/2013 YE UR_ALL_FUNDS Gain-Sale of Fixed Assets 2 6906 90 000 -14976.66 2012 YE00315885 12/31/2012 3/12/2013 YE UR_ALL_FUNDS Gain-Sale of Fixed Assets 2 6906 90 000 -14976.66 2012 YE00315885 12/31/2012 3/12/2013 YE UR_ALL_FUNDS Gain-Sale of Fixed Assets 2 6906 90 000 -3747.41 2012 YE00315885 12/31/2012 3/12/2013 YE UR_ALL_FUNDS Other Professional Services 2 8010 99 600 -3747.41 2012 YE00315885 12/31/2012 3/12/2013 YE UR_ALL_FUNDS SUpplies-Program 2 8103 21 692 -5669.00 2012 YE00315885 12/31/2012 3/12/2013 YE UR_ALL_FUNDS Supplies-Program 2 8103 21 692 -5669.00 2012 YE00315885 12/31/2012 3/12/2013 YE UR_ALL_FUNDS Building Supplies 2 8413 21 692 -19149.11 2012 YE00315885 12/31/2012 3/12/2013 YE UR_ALL_FUNDS New Equipment-Non-Depreciab 2 8521 21 420 -1700.00			Journal Da 🔻						Cla: 🔻	Proje ▼	Amount ▽	
2012 YE00315885 12/31/2012 3/12/2013 YE UR_ALL_FUNDS Contributions-Capital Campaigr 2 4101 90 098 0.64 2012 YE00315885 12/31/2012 3/12/2013 YE UR_ALL_FUNDS Prov for Disc FV-Capital Cmpg 2 4153 90 007 1783.94 2012 YE00315885 12/31/2012 3/12/2013 YE UR_ALL_FUNDS Prov for Disc FV-Capital Cmpg 2 4153 90 007 38210.33 2012 YE00315885 12/31/2012 3/12/2013 YE UR_ALL_FUNDS Accretion Disc FV-Capital Cmpg 2 4154 90 007 38210.33 2012 YE00315885 12/31/2012 3/12/2013 YE UR_ALL_FUNDS Accretion Disc FV-Capital Cmpg 2 4154 90 008 88308.67 2012 YE00315885 12/31/2012 3/12/2013 YE UR_ALL_FUNDS Investment Income 2 6601 90 000 64.56 2012 YE00315885 12/31/2012 3/12/2013 YE UR_ALL_FUNDS Investment Income 2 6601 90 000 64.56 2012 YE00315885 12/31/2012 3/12/2013 YE UR_ALL_FUNDS Investment Income-Capital Fun 2 6602 90 000 23782.87 2012 YE00315885 12/31/2012 3/12/2013 YE UR_ALL_FUNDS Unrealized Gains 2 6651 90 000 11223.88 2012 YE00315885 12/31/2012 3/12/2013 YE UR_ALL_FUNDS Gain-Sale of Fixed Assets 2 6906 90 000 537.20 2012 YE00315885 12/31/2012 3/12/2013 YE UR_ALL_FUNDS Gain-Sale of Fixed Assets 2 6906 90 000 537.20 2012 YE00315885 12/31/2012 3/12/2013 YE UR_ALL_FUNDS Fundraising and PR Services 2 8010 99 000 -374.44 2012 YE00315885 12/31/2012 3/12/2013 YE UR_ALL_FUNDS Ofther Professional Services 2 8010 99 000 -374.44 2012 YE00315885 12/31/2012 3/12/2013 YE UR_ALL_FUNDS Ofther Professional Services 2 8010 99 000 -374.44 2012 YE00315885 12/31/2012 3/12/2013 YE UR_ALL_FUNDS Supplies-Program 2 8103 21 092 -5669.00 2012 YE00315885 12/31/2012 3/12/2013 YE UR_ALL_FUNDS Building Supplies 2 8113 21 092 -5669.00 2012 YE00315885 12/31/2012 3/12/2013 YE UR_ALL_FUNDS Building Supplies 2 8113 21 092 -5669.00 2012 YE00315885 12/31/2012 3/12/2013 YE UR_ALL_FUNDS New Equipment-Non-Depreciab 2 8521 21 092 -4000.00 2012 YE00315885 12/31/2012 3/12/2013 YE UR_ALL_FUNDS New Equipment-Non-Depreciab 2 8521 21 092 -4000.00 2012 YE00315885 12/31/2012 3/12/2013 YE UR_ALL_FUNDS New Equipment-Non-Depreciab 2 9000 -9144.00 2012 YE00315885 12/31/2012 3/12/2013 YE	2012	YE00315885	12/31/2012	3/12/2013	YE UR_ALL_FUNDS	Net Assets-Unrestricted	2	3001		000	-2292123.620	
2012 YE00315885 12/31/2012 3/12/2013 YE UR_ALL_FUNDS Prov for Disc FV-Capital Cmpg 2 4153 90 007 1783.94 2012 YE00315885 12/31/2012 3/12/2013 YE UR_ALL_FUNDS Prov for Disc FV-Capital Cmpg 2 4153 90 098 28694.15 2012 YE00315885 12/31/2012 3/12/2013 YE UR_ALL_FUNDS Accretion Disc FV-Capit Cmpg 2 4154 90 007 3.8210.33 2012 YE00315885 12/31/2012 3/12/2013 YE UR_ALL_FUNDS Accretion Disc FV-Capit Cmpg 2 4154 90 007 3.8210.33 2012 YE00315885 12/31/2012 3/12/2013 YE UR_ALL_FUNDS Investment Income 2 6601 90 000 64.55 2012 YE00315885 12/31/2012 3/12/2013 YE UR_ALL_FUNDS Investment Income 2 6601 90 000 23782.87 2012 YE00315885 12/31/2012 3/12/2013 YE UR_ALL_FUNDS Unrealized Gains 2 66651 90 000 23782.87 2012 YE00315885 12/31/2012 3/12/2013 YE UR_ALL_FUNDS Unrealized Gains 2 66651 90 000 537.27 2012 YE00315885 12/31/2012 3/12/2013 YE UR_ALL_FUNDS Gain-Sale of Fixed Assets 2 6906 90 000 537.27 2012 YE00315885 12/31/2012 3/12/2013 YE UR_ALL_FUNDS Gain-Sale of Fixed Assets 2 6906 90 000 537.27 2012 YE00315885 12/31/2012 3/12/2013 YE UR_ALL_FUNDS Fundraising and PR Services 2 8005 99 000 -14976.65 2012 YE00315885 12/31/2012 3/12/2013 YE UR_ALL_FUNDS Other Professional Services 2 8010 99 000 -3747.41 2012 YE00315885 12/31/2012 3/12/2013 YE UR_ALL_FUNDS Other Professional Services 2 8010 99 998 4600.00 2012 YE00315885 12/31/2012 3/12/2013 YE UR_ALL_FUNDS Building Supplies 2 8113 21 992 -5669.00 2012 YE00315885 12/31/2012 3/12/2013 YE UR_ALL_FUNDS Building Supplies 2 8521 21 992 -4000.00 2012 YE00315885 12/31/2012 3/12/2013 YE UR_ALL_FUNDS New Equipment-Non-Deprecial 2 8521 21 992 -4000.00 2012 YE00315885 12/31/2012 3/12/2013 YE UR_ALL_FUNDS New Equipment-Non-Deprecial 2 8521 21 992 -4000.00 2012 YE00315885 12/31/2012 3/12/2013 YE UR_ALL_FUNDS New Equipment-Non-Deprecial 2 8521 21 992 -4000.00 2012 YE00315885 12/31/2012 3/12/2013 YE UR_ALL_FUNDS New Equipment-Non-Deprecial 2 8521 21 992 -4000.00 2012 YE00315885 12/31/2012 3/12/2013 YE UR_ALL_FUNDS New Equipment-Non-Deprecial 2 9550 99 000 -888852.17 2012 YE00315885 12/31/2012 3/1	2012	YE00315885	12/31/2012	3/12/2013	YE UR_ALL_FUNDS		_	4101			3522878.800	
2012 YE00315885 12/31/2012 3/12/2013 YE UR_ALL_FUNDS Accretion Disc FV-Capital Cmpg 2 4153 90 098 28694.15 2012 YE00315885 12/31/2012 3/12/2013 YE UR_ALL_FUNDS Accretion Disc FV-Capit Cmpg 2 4164 90 007 38210.33 2012 YE00315885 12/31/2012 3/12/2013 YE UR_ALL_FUNDS Accretion Disc FV-Capit Cmpg 2 4164 90 098 -33083.67 2012 YE00315885 12/31/2012 3/12/2013 YE UR_ALL_FUNDS Investment Income 2 6501 90 000 64.55 2012 YE00315885 12/31/2012 3/12/2013 YE UR_ALL_FUNDS Investment Income 2 6602 90 000 23782.87 2012 YE00315885 12/31/2012 3/12/2013 YE UR_ALL_FUNDS Unrealized Gains 2 6661 90 000 11223.38 2012 YE00315885 12/31/2012 3/12/2013 YE UR_ALL_FUNDS Gain-Sale of Fixed Assets 2 6906 90 000 537.22 2012 YE00315885 12/31/2012 3/12/2013 YE UR_ALL_FUNDS Gain-Sale of Fixed Assets 2 6906 90 000 537.22 2012 YE00315885 12/31/2012 3/12/2013 YE UR_ALL_FUNDS Gain-Sale of Fixed Assets 2 6906 90 000 -14976.65 2012 YE00315885 12/31/2012 3/12/2013 YE UR_ALL_FUNDS Gain-Sale of Fixed Assets 2 6906 90 000 -14976.65 2012 YE00315885 12/31/2012 3/12/2013 YE UR_ALL_FUNDS Gain-Sale of Fixed Assets 2 6906 90 000 -14976.65 2012 YE00315885 12/31/2012 3/12/2013 YE UR_ALL_FUNDS Other Professional Services 2 8005 99 000 -14976.65 2012 YE00315885 12/31/2012 3/12/2013 YE UR_ALL_FUNDS Other Professional Services 2 8010 99 968 -4500.00 2012 YE00315885 12/31/2012 3/12/2013 YE UR_ALL_FUNDS Supplies-Program 2 8103 21 092 -5669.00 2012 YE00315885 12/31/2012 3/12/2013 YE UR_ALL_FUNDS Building Supplies 2 8413 21 092 -19149.11 2012 YE00315885 12/31/2012 3/12/2013 YE UR_ALL_FUNDS New Equipment-Non-Depreciab 2 8621 21 092 -19149.11 2012 YE00315885 12/31/2012 3/12/2013 YE UR_ALL_FUNDS New Equipment-Non-Depreciab 2 8621 21 490 -1700.00 2012 YE00315885 12/31/2012 3/12/2013 YE UR_ALL_FUNDS New Equipment-Non-Depreciab 2 9651 99 000 -888852.17 2012 YE00315886 12/31/2012 3/12/2013 YE UR_ALL_FUNDS New Equipment-Non-Depreciab 2 9600 99 000 -888852.17 2012 YE00315886 12/31/2012 3/12/2013 YE UR_ALL_FUNDS Depreciation-Aquatic Equipmen 2 9600 99 000 -888852.17 2012 YE00315885	2012	YE00315885	12/31/2012	3/12/2013	YE UR_ALL_FUNDS	Contributions-Capital Campaign	2	4101			0.640	
2012 YE00315885 12/31/2012 3/12/2013 YE UR_ALL_FUNDS Accretion Disc FV-Capt Cmpgr 2 4154 90 007 -38210.33 2012 YE00315885 12/31/2012 3/12/2013 YE UR_ALL_FUNDS Investment Income 2 6501 90 000 64.55 2012 YE00315885 12/31/2012 3/12/2013 YE UR_ALL_FUNDS Investment Income 2 6502 90 000 23782.87 2012 YE00315885 12/31/2012 3/12/2013 YE UR_ALL_FUNDS Investment Income—Capital Fun 2 6502 90 000 23782.87 2012 YE00315885 12/31/2012 3/12/2013 YE UR_ALL_FUNDS Investment Income—Capital Fun 2 6502 90 000 11223.38 2012 YE00315885 12/31/2012 3/12/2013 YE UR_ALL_FUNDS Investment Income—Capital Fun 2 6502 90 000 11223.38 2012 YE00315885 12/31/2012 3/12/2013 YE UR_ALL_FUNDS Gain-Sale of Fixed Assets 2 6906 90 000 537.20 2012 YE00315885 12/31/2012 3/12/2013 YE UR_ALL_FUNDS Gain-Sale of Fixed Assets 2 6906 90 000 537.20 2012 YE00315885 12/31/2012 3/12/2013 YE UR_ALL_FUNDS Fundraising and PR Services 2 6005 99 000 -14976.65 2012 YE00315885 12/31/2012 3/12/2013 YE UR_ALL_FUNDS Other Professional Services 2 6010 99 000 -3747.41 2012 YE00315885 12/31/2012 3/12/2013 YE UR_ALL_FUNDS Other Professional Services 2 6010 99 658 -4500.00 2012 YE00315885 12/31/2012 3/12/2013 YE UR_ALL_FUNDS Supplies-Program 2 6010 99 658 -4500.00 2012 YE00315885 12/31/2012 3/12/2013 YE UR_ALL_FUNDS Building Supplies 2 6413 21 692 -5669.00 2012 YE00315885 12/31/2012 3/12/2013 YE UR_ALL_FUNDS Building Supplies 2 6413 21 692 -56609.00 2012 YE00315885 12/31/2012 3/12/2013 YE UR_ALL_FUNDS New Equipment-Non-Depreciab 2 6521 21 692 -4000.00 2012 YE00315885 12/31/2012 3/12/2013 YE UR_ALL_FUNDS New Equipment-Non-Depreciab 2 6521 21 692 -4000.00 2012 YE00315885 12/31/2012 3/12/2013 YE UR_ALL_FUNDS New Equipment-Non-Depreciab 2 6521 21 692 -4000.00 2012 YE00315885 12/31/2012 3/12/2013 YE UR_ALL_FUNDS New Equipment-Non-Depreciab 2 6521 21 692 -4000.00 2012 YE00315885 12/31/2012 3/12/2013 YE UR_ALL_FUNDS New Equipment-Non-Depreciab 2 6501 99 600 -4400.00 2012 YE00315885 12/31/2012 3/12/2013 YE UR_ALL_FUNDS New Equipment-Non-Depreciab 2 6501 99 600 -4400.00 2012 YE00315885 12	2012	YE00315885	12/31/2012	3/12/2013	YE UR_ALL_FUNDS	Prov for Disc FV-Capital Cmpg	2	4153		007	1783.940	
2012 YE00315885 12/31/2012 3/12/2013 YE UR_ALL_FUNDS Investment Income	2012	YE00315885	12/31/2012	3/12/2013	YE UR_ALL_FUNDS	Prov for Disc FV-Capital Cmpg	2	4153			28694.190	
2012 YE00315885 12/31/2012 3/12/2013 YE UR_ALL_FUNDS Investment Income	2012	YE00315885	12/31/2012	3/12/2013	YE UR_ALL_FUNDS	Accretion Disc FV-Capt Cmpgi	2	4154	90	007	-38210.330	
2012 YE00315885 12/31/2012 3/12/2013 YE UR_ALL_FUNDS Investment Income-Capital Fun 2 6502 90 000 23782.87 2012 YE00315885 12/31/2012 3/12/2013 YE UR_ALL_FUNDS Unrealized Gains 2 6651 90 000 11223.38 2012 YE00315885 12/31/2012 3/12/2013 YE UR_ALL_FUNDS Gain-Sale of Fixed Assets 2 6906 90 000 537.20 2012 YE00315885 12/31/2012 3/12/2013 YE UR_ALL_FUNDS Gain-Sale of Fixed Assets 2 6906 90 092 7300.00 2012 YE00315885 12/31/2012 3/12/2013 YE UR_ALL_FUNDS Other Professional Services 2 8010 99 000 -14976.69 2012 YE00315885 12/31/2012 3/12/2013 YE UR_ALL_FUNDS Other Professional Services 2 8010 99 958 -4500.00 2012 YE00315885 12/31/2012 3/12/2013 YE UR_ALL_FUNDS Supplies-Program 2 8103	2012	YE00315885	12/31/2012	3/12/2013	YE UR_ALL_FUNDS	Accretion Disc FV-Capt Cmpgr	2	4154		098	-83083.670	
2012 YE00315885 12/31/2012 3/12/2013 YE UR_ALL_FUNDS Gain-Sale of Fixed Assets 2 6906 90 000 537.20 2012 YE00315885 12/31/2012 3/12/2013 YE UR_ALL_FUNDS Gain-Sale of Fixed Assets 2 6906 90 000 537.20 2012 YE00315885 12/31/2012 3/12/2013 YE UR_ALL_FUNDS Gain-Sale of Fixed Assets 2 6906 90 092 7300.00 2012 YE00315885 12/31/2012 3/12/2013 YE UR_ALL_FUNDS Fundraising and PR Services 2 8005 99 000 -14976.65 2012 YE00315885 12/31/2012 3/12/2013 YE UR_ALL_FUNDS Other Professional Services 2 8010 99 000 -3747.41 2012 YE00315885 12/31/2012 3/12/2013 YE UR_ALL_FUNDS Other Professional Services 2 8010 99 958 -4500.00 2012 YE00315885 12/31/2012 3/12/2013 YE UR_ALL_FUNDS Supplies-Program 2 8010 99 568 -4500.00 2012 YE00315885 12/31/2012 3/12/2013 YE UR_ALL_FUNDS Supplies-Program 2 8103 21 092 -5669.00 2012 YE00315885 12/31/2012 3/12/2013 YE UR_ALL_FUNDS Building Supplies 2 8413 21 092 -19149.11 2012 YE00315885 12/31/2012 3/12/2013 YE UR_ALL_FUNDS Building Supplies 2 8413 21 092 -19149.11 2012 YE00315885 12/31/2012 3/12/2013 YE UR_ALL_FUNDS New Equipment-Non-Depreciato 8521 21 092 -4000.00 2012 YE00315885 12/31/2012 3/12/2013 YE UR_ALL_FUNDS New Equipment-Non-Depreciato 99 000 -1440.00 2012 YE00315885 12/31/2012 3/12/2013 YE UR_ALL_FUNDS Recognitions-Volunteers 2 9152 99 000 -1440.00 2012 YE00315885 12/31/2012 3/12/2013 YE UR_ALL_FUNDS Bank Service Charges 2 9404 99 198 -5664.12 2012 YE00315885 12/31/2012 3/12/2013 YE UR_ALL_FUNDS Depreciation-Land Improvemen 2 9506 99 000 -888852.17 2012 YE00315885 12/31/2012 3/12/2013 YE UR_ALL_FUNDS Depreciation-Aquatic Equipmer 2 9506 99 000 -5333.64 2012 YE00315885 12/31/2012 3/12/2013 YE UR_ALL_FUNDS Depreciation-Aquatic Equipmer 2 9506 99 000 -5333.64 2012 YE00315885 12/31/2012 3/12/2013 YE UR_ALL_FUNDS Depreciation-Aquatic Equipmer 2 9506 99 000 -5333.64 2012 YE00315885 12/31/2012 3/12/2013 YE UR_ALL_FUNDS Depreciation-Aquatic Equipmer 2 9506 99 000 -5333.64 2012 YE00315885 12/31/2012 3/12/2013 YE UR_ALL_FUNDS Depreciation-Aquatic Equipmer 2 9506	2012	YE00315885	12/31/2012	3/12/2013	YE UR_ALL_FUNDS	Investment Income	2	6501	90	000	64.550	
2012 YE00315885 12/31/2012 3/12/2013 YE UR_ALL_FUNDS Gain-Sale of Fixed Assets 2 6906 90 000 537.20 2012 YE00315885 12/31/2012 3/12/2013 YE UR_ALL_FUNDS Gain-Sale of Fixed Assets 2 6906 90 092 7300.00 2012 YE00315885 12/31/2012 3/12/2013 YE UR_ALL_FUNDS Fundraising and PR Services 2 8005 99 000 -14976.69 2012 YE00315885 12/31/2012 3/12/2013 YE UR_ALL_FUNDS Other Professional Services 2 8010 99 000 -3747.41 2012 YE00315885 12/31/2012 3/12/2013 YE UR_ALL_FUNDS Other Professional Services 2 8010 99 9658 -4500.00 2012 YE00315885 12/31/2012 3/12/2013 YE UR_ALL_FUNDS Supplies-Program 2 8103 21 092 -5669.00 2012 YE00315885 12/31/2012 3/12/2013 YE UR_ALL_FUNDS Building Supplies 2 8413 21 092 -19149.11 2012 YE00315885 12/31/2012 3/12/2013 YE UR_ALL_FUNDS Building Supplies 2 8413 21 998 -10916.00 2012 YE00315885 12/31/2012 3/12/2013 YE UR_ALL_FUNDS New Equipment-Non-Depreciab 2 8521 21 092 -4000.00 2012 YE00315885 12/31/2012 3/12/2013 YE UR_ALL_FUNDS New Equipment-Non-Depreciab 2 8521 21 092 -4000.00 2012 YE00315885 12/31/2012 3/12/2013 YE UR_ALL_FUNDS Recognitions-Volunteers 2 9152 99 000 -1440.00 2012 YE00315885 12/31/2012 3/12/2013 YE UR_ALL_FUNDS Interest on other debt 2 9203 99 198 -161105.60 2012 YE00315885 12/31/2012 3/12/2013 YE UR_ALL_FUNDS Depreciation-Land Improvemen 2 9501 99 000 -888852.17 2012 YE00315885 12/31/2012 3/12/2013 YE UR_ALL_FUNDS Depreciation-Land Improvemen 2 9501 99 000 -48999.31 2012 YE00315885 12/31/2012 3/12/2013 YE UR_ALL_FUNDS Depreciation-Motor Vehicles 2 9505 99 000 -48999.31 2012 YE00315885 12/31/2012 3/12/2013 YE UR_ALL_FUNDS Depreciation-Motor Vehicles 2 9506 99 000 -5333.64 2012 YE00315885 12/31/2012 3/12/2013 YE UR_ALL_FUNDS Depreciation-Aquatic Equipmen 2 9506 99 000 -5333.64 2012 YE00315885 12/31/2012 3/12/2013 YE UR_ALL_FUNDS Depreciation-Aquatic Equipmen 2 9506 99 000 -5333.64 2012 YE00315885 12/31/2012 3/12/2013 YE UR_ALL_FUNDS Depreciation-Aquatic Equipmen 2 9506 99 000 -5333.64	2012	YE00315885	12/31/2012	3/12/2013	YE UR_ALL_FUNDS	Investment Income-Capital Fur	2	6502		000	23782.870	
2012 YE00315885 12/31/2012 3/12/2013 YE UR_ALL_FUNDS Gain-Sale of Fixed Assets 2 6906 90 092 7300.00 2012 YE00315885 12/31/2012 3/12/2013 YE UR_ALL_FUNDS Fundraising and PR Services 2 8005 99 000 -14976.69 2012 YE00315885 12/31/2012 3/12/2013 YE UR_ALL_FUNDS Other Professional Services 2 8010 99 000 -3747.41 2012 YE00315885 12/31/2012 3/12/2013 YE UR_ALL_FUNDS Other Professional Services 2 8010 99 958 -4500.00 2012 YE00315885 12/31/2012 3/12/2013 YE UR_ALL_FUNDS Supplies-Program 2 8103 21 092 -5669.00 2012 YE00315885 12/31/2012 3/12/2013 YE UR_ALL_FUNDS Building Supplies 2 8413 21 092 -19149.11 2012 YE00315885 12/31/2012 3/12/2013 YE UR_ALL_FUNDS Building Supplies 2 8413 21 092 -19149.11 2012 YE00315885 12/31/2012 3/12/2013 YE UR_ALL_FUNDS New Equipment-Non-Depreciab 2 8521 21 092 -4000.00 2012 YE00315885 12/31/2012 3/12/2013 YE UR_ALL_FUNDS New Equipment-Non-Depreciab 2 8521 21 092 -4000.00 2012 YE00315885 12/31/2012 3/12/2013 YE UR_ALL_FUNDS New Equipment-Non-Depreciab 2 8521 21 092 -4000.00 2012 YE00315885 12/31/2012 3/12/2013 YE UR_ALL_FUNDS Recognitions-Volunteers 2 9152 99 000 -1440.00 2012 YE00315885 12/31/2012 3/12/2013 YE UR_ALL_FUNDS Recognitions-Volunteers 2 9152 99 000 -1440.00 2012 YE00315885 12/31/2012 3/12/2013 YE UR_ALL_FUNDS Bank Service Charges 2 9404 99 198 -5664.12 2012 YE00315885 12/31/2012 3/12/2013 YE UR_ALL_FUNDS Depreciation-Land Improvemen 2 9501 99 000 -888852.17 2012 YE00315885 12/31/2012 3/12/2013 YE UR_ALL_FUNDS Depreciation-Land Improvemen 2 9501 99 000 -888852.17 2012 YE00315885 12/31/2012 3/12/2013 YE UR_ALL_FUNDS Depreciation-Aquatic Equipmen 2 9506 99 000 -5333.64 2012 YE00315885 12/31/2012 3/12/2013 YE UR_ALL_FUNDS Depreciation-Aquatic Equipmen 2 9506 99 000 -5333.64 2012 YE00315885 12/31/2012 3/12/2013 YE UR_ALL_FUNDS Depreciation-Aquatic Equipmen 2 9506 99 000 -5333.64 2012 YE00315885 12/31/2012 3/12/2013 YE UR_ALL_FUNDS Depreciation-Aquatic Equipmen 2 9506 99 000 -5333.64 2012 YE00315885 12/31/2012 3/12/2013 YE UR_ALL_FUNDS Depreciation-Aquatic Equipmen 2 9506 99 000 -5333	2012	YE00315885	12/31/2012	3/12/2013	YE UR_ALL_FUNDS	Unrealized Gains	2	6651	90	000	11223.380	
2012 YE00315885 12/31/2012 3/12/2013 YE UR_ALL_FUNDS Fundraising and PR Services 2 8005 99 000 -14976.66 2012 YE00315885 12/31/2012 3/12/2013 YE UR_ALL_FUNDS Other Professional Services 2 8010 99 000 -3747.41 2012 YE00315885 12/31/2012 3/12/2013 YE UR_ALL_FUNDS Other Professional Services 2 8010 99 958 -4500.00 2012 YE00315885 12/31/2012 3/12/2013 YE UR_ALL_FUNDS Supplies-Program 2 8103 21 092 -5669.00 2012 YE00315885 12/31/2012 3/12/2013 YE UR_ALL_FUNDS Building Supplies 2 8413 21 092 -19149.11 2012 YE00315885 12/31/2012 3/12/2013 YE UR_ALL_FUNDS Building Supplies 2 8413 21 092 -19149.11 2012 YE00315885 12/31/2012 3/12/2013 YE UR_ALL_FUNDS Building Supplies 2 8413 21 092 -4000.00 2012 YE00315885 12/31/2012 3/12/2013 YE UR_ALL_FUNDS New Equipment-Non-Depreciato 2 8521 21 092 -4000.00 2012 YE00315885 12/31/2012 3/12/2013 YE UR_ALL_FUNDS New Equipment-Non-Depreciato 2 8521 21 092 -4000.00 2012 YE00315885 12/31/2012 3/12/2013 YE UR_ALL_FUNDS Recognitions-Volunteers 2 9152 99 000 -1440.00 2012 YE00315885 12/31/2012 3/12/2013 YE UR_ALL_FUNDS Recognitions-Volunteers 2 9152 99 000 -1440.00 2012 YE00315885 12/31/2012 3/12/2013 YE UR_ALL_FUNDS Interest on other debt 2 9203 99 198 -161105.66 2012 YE00315885 12/31/2012 3/12/2013 YE UR_ALL_FUNDS Bank Service Charges 2 9404 99 198 -5664.12 2012 YE00315885 12/31/2012 3/12/2013 YE UR_ALL_FUNDS Depreciation-Land Improvemen 2 9501 99 000 -888852.17 2012 YE00315885 12/31/2012 3/12/2013 YE UR_ALL_FUNDS Depreciation-Motor Vehicles 2 9506 99 000 -888852.17 2012 YE00315885 12/31/2012 3/12/2013 YE UR_ALL_FUNDS Depreciation-Aquatic Equipmer 2 9506 99 000 -5333.64 2012 YE00315885 12/31/2012 3/12/2013 YE UR_ALL_FUNDS Depreciation-Aquatic Equipmer 2 9506 99 000 -5333.64 2012 YE00315885 12/31/2012 3/12/2013 YE UR_ALL_FUNDS Depreciation-Aquatic Equipmer 2 9506 99 000 -5333.64 2012 YE00315885 12/31/2012 3/12/2013 YE UR_ALL_FUNDS Depreciation-Aquatic Equipmer 2 9506 99 000 -5333.64 2012 YE00315885 12/31/2012 3/12/2013 YE UR_ALL_FUNDS Depreciation-Aquatic Equipmer 2 9506 99 000 -5333.64 2012	2012	YE00315885	12/31/2012	3/12/2013	YE UR_ALL_FUNDS	Gain-Sale of Fixed Assets	2	6906	90	000	537.200	
2012 YE00315885 12/31/2012 3/12/2013 YE UR_ALL_FUNDS Other Professional Services 2 8010 99 000 -3747.41 2012 YE00315885 12/31/2012 3/12/2013 YE UR_ALL_FUNDS Other Professional Services 2 8010 99 958 -4500.00 2012 YE00315885 12/31/2012 3/12/2013 YE UR_ALL_FUNDS Supplies-Program 2 8103 21 092 -5669.00 2012 YE00315885 12/31/2012 3/12/2013 YE UR_ALL_FUNDS Building Supplies 2 8413 21 092 -19149.11 2012 YE00315885 12/31/2012 3/12/2013 YE UR_ALL_FUNDS Building Supplies 2 8413 21 998 -10916.00 2012 YE00315885 12/31/2012 3/12/2013 YE UR_ALL_FUNDS New Equipment-Non-Depreciab 2 8521 21 092 -4000.00 2012 YE00315885 12/31/2012 3/12/2013 YE UR_ALL_FUNDS New Equipment-Non-Depreciab 2 8521 21 420 -1700.00 2012 YE00315885 12/31/2012 3/12/2013 YE UR_ALL_FUNDS Recognitions-Volunteers 2 9152 99 000 -1440.00 2012 YE00315885 12/31/2012 3/12/2013 YE UR_ALL_FUNDS Interest on other debt 2 9203 99 198 -161105.66 2012 YE00315885 12/31/2012 3/12/2013 YE UR_ALL_FUNDS Bank Service Charges 2 9404 99 198 -5664.12 2012 YE00315885 12/31/2012 3/12/2013 YE UR_ALL_FUNDS Depreciation-Land Improvemen 2 9501 99 000 -888852.17 2012 YE00315885 12/31/2012 3/12/2013 YE UR_ALL_FUNDS Depreciation-Motor Vehicles 2 9506 99 000 -5333.64 2012 YE00315885 12/31/2012 3/12/2013 YE UR_ALL_FUNDS Depreciation-Aquatic Equipmen 2 9506 99 000 -5333.64 2012 YE00315885 12/31/2012 3/12/2013 YE UR_ALL_FUNDS Depreciation-Aquatic Equipmen 2 9506 99 000 -5333.64	2012	YE00315885	12/31/2012	3/12/2013	YE UR_ALL_FUNDS	Gain-Sale of Fixed Assets	2	6906	90	092	7300.000	
2012 YE00315885 12/31/2012 3/12/2013 YE UR_ALL_FUNDS Other Professional Services 2 8010 99 958 -4500.00 2012 YE00315885 12/31/2012 3/12/2013 YE UR_ALL_FUNDS Supplies-Program 2 8103 21 092 -5669.00 2012 YE00315885 12/31/2012 3/12/2013 YE UR_ALL_FUNDS Building Supplies 2 8413 21 092 -19149.11 2012 YE00315885 12/31/2012 3/12/2013 YE UR_ALL_FUNDS Building Supplies 2 8413 21 092 -19149.11 2012 YE00315885 12/31/2012 3/12/2013 YE UR_ALL_FUNDS New Equipment-Non-Depreciab 2 8521 21 092 -4000.00 2012 YE00315885 12/31/2012 3/12/2013 YE UR_ALL_FUNDS New Equipment-Non-Depreciab 2 8521 21 092 -4000.00 2012 YE00315885 12/31/2012 3/12/2013 YE UR_ALL_FUNDS New Equipment-Non-Depreciab 2 8521 21 420 -1700.00 2012 YE00315885 12/31/2012 3/12/2013 YE UR_ALL_FUNDS Recognitions-Volunteers 2 9152 99 000 -1440.00 2012 YE00315885 12/31/2012 3/12/2013 YE UR_ALL_FUNDS Interest on other debt 2 9203 99 198 -161105.66 2012 YE00315885 12/31/2012 3/12/2013 YE UR_ALL_FUNDS Bank Service Charges 2 9404 99 198 -5664.12 2012 YE00315885 12/31/2012 3/12/2013 YE UR_ALL_FUNDS Depreciation-Land Improvemen 2 9501 99 000 -888852.17 2012 YE00315885 12/31/2012 3/12/2013 YE UR_ALL_FUNDS Depreciation-Motor Vehicles 2 9506 99 000 -5333.64 2012 YE00315885 12/31/2012 3/12/2013 YE UR_ALL_FUNDS Depreciation-Aquatic Equipmer 2 9506 99 000 -5333.64 2012 YE00315885 12/31/2012 3/12/2013 YE UR_ALL_FUNDS Depreciation-Aquatic Equipmer 2 9506 99 000 -5333.64 2012 YE00315885 12/31/2012 3/12/2013 YE UR_ALL_FUNDS Depreciation-Aquatic Equipmer 2 9506 99 000 -5333.64 2012 YE00315885 12/31/2012 3/12/2013 YE UR_ALL_FUNDS Depreciation-Aquatic Equipmer 2 9506 99 000 -5333.64 2012 YE00315885 12/31/2012 3/12/2013 YE UR_ALL_FUNDS Depreciation-Aquatic Equipmer 2 9506 99 000 -5333.64 2012 YE00315885 12/31/2012 3/12/2013 YE UR_ALL_FUNDS Depreciation-Aquatic Equipmer 2 9506 99 000 -5333.64 2012 YE00315885 12/31/2012 3/12/2013 YE UR_ALL_FUNDS Depreciation-Aquatic Equipmer 2 9506 99 000 -5333.64 2012 YE00315885 12/31/2012 3/12/2013 YE UR_ALL_FUNDS Amortization of Capital Leases 2 9536 99 09	2012	YE00315885	12/31/2012	3/12/2013	YE UR_ALL_FUNDS	Fundraising and PR Services	2	8005	99	000	-14976.690	
2012 YE00315885 12/31/2012 3/12/2013 YE UR_ALL_FUNDS Building Supplies 2 8413 21 092 -5669.00 2012 YE00315885 12/31/2012 3/12/2013 YE UR_ALL_FUNDS Building Supplies 2 8413 21 092 -19149.11 2012 YE00315885 12/31/2012 3/12/2013 YE UR_ALL_FUNDS Building Supplies 2 8413 21 098 -10916.00 2012 YE00315885 12/31/2012 3/12/2013 YE UR_ALL_FUNDS New Equipment-Non-Depreciab 2 8521 21 092 -4000.00 2012 YE00315885 12/31/2012 3/12/2013 YE UR_ALL_FUNDS New Equipment-Non-Depreciab 2 8521 21 420 -1700.00 2012 YE00315885 12/31/2012 3/12/2013 YE UR_ALL_FUNDS Recognitions-Volunteers 2 9152 99 000 -1440.00 2012 YE00315885 12/31/2012 3/12/2013 YE UR_ALL_FUNDS Interest on other debt 2 9203 99 198 -161105.66 2012 YE00315885 12/31/2012 3/12/2013 YE UR_ALL_FUNDS Bank Service Charges 2 9404 99 198 -5664.12 2012 YE00315885 12/31/2012 3/12/2013 YE UR_ALL_FUNDS Depreciation-Land Improvemen 2 9501 99 000 -888852.17 2012 YE00315885 12/31/2012 3/12/2013 YE UR_ALL_FUNDS Depreciation-Motor Vehicles 2 9505 99 000 -48999.31 2012 YE00315885 12/31/2012 3/12/2013 YE UR_ALL_FUNDS Depreciation-Aquatic Equipmer 2 9506 99 000 -5333.64 2012 YE00315885 12/31/2012 3/12/2013 YE UR_ALL_FUNDS Depreciation-Aquatic Equipmer 2 9506 99 000 -5333.64 2012 YE00315885 12/31/2012 3/12/2013 YE UR_ALL_FUNDS Depreciation-Aquatic Equipmer 2 9506 99 000 -5333.64 2012 YE00315885 12/31/2012 3/12/2013 YE UR_ALL_FUNDS Depreciation-Aquatic Equipmer 2 9506 99 000 -5333.64 2012 YE00315885 12/31/2012 3/12/2013 YE UR_ALL_FUNDS Depreciation-Aquatic Equipmer 2 9506 99 000 -5333.64 2012 YE00315885 12/31/2012 3/12/2013 YE UR_ALL_FUNDS Depreciation-Aquatic Equipmer 2 9506 99 000 -5333.64 2012 YE00315885 12/31/2012 3/12/2013 YE UR_ALL_FUNDS Amortization of Capital Leases 2 9536 99 098 -5096.13	2012	YE00315885	12/31/2012	3/12/2013	YE UR_ALL_FUNDS	Other Professional Services	2	8010	99	000	-3747.410	
2012 YE00315885 12/31/2012 3/12/2013 YE UR_ALL_FUNDS Building Supplies 2 8413 21 092 -19149.11 2012 YE00315885 12/31/2012 3/12/2013 YE UR_ALL_FUNDS Building Supplies 2 8413 21 092 -10916.00 2012 YE00315885 12/31/2012 3/12/2013 YE UR_ALL_FUNDS New Equipment-Non-Depreciab 2 8521 21 092 -4000.00 2012 YE00315885 12/31/2012 3/12/2013 YE UR_ALL_FUNDS New Equipment-Non-Depreciab 2 8521 21 420 -1700.00 2012 YE00315885 12/31/2012 3/12/2013 YE UR_ALL_FUNDS Recognitions-Volunteers 2 9152 99 000 -1440.00 2012 YE00315885 12/31/2012 3/12/2013 YE UR_ALL_FUNDS Interest on other debt 2 9203 99 198 -161105.66 2012 YE00315885 12/31/2012 3/12/2013 YE UR_ALL_FUNDS Bank Service Charges 2 9404 99 198 -5664.12 2012 YE00315885 12/31/2012 3/12/2013 YE UR_ALL_FUNDS Depreciation-Land Improvemen 2 9501 99 000 -888852.17 2012 YE00315885 12/31/2012 3/12/2013 YE UR_ALL_FUNDS Depreciation-Motor Vehicles 2 9505 99 000 -48999.31 2012 YE00315885 12/31/2012 3/12/2013 YE UR_ALL_FUNDS Depreciation-Aquatic Equipmer 2 9506 99 000 -5333.64 2012 YE00315885 12/31/2012 3/12/2013 YE UR_ALL_FUNDS Depreciation-Aquatic Equipmer 2 9506 99 000 -5333.64 2012 YE00315885 12/31/2012 3/12/2013 YE UR_ALL_FUNDS Depreciation-Aquatic Equipmer 2 9506 99 000 -5333.64 2012 YE00315885 12/31/2012 3/12/2013 YE UR_ALL_FUNDS Depreciation-Aquatic Equipmer 2 9506 99 000 -5333.64 2012 YE00315885 12/31/2012 3/12/2013 YE UR_ALL_FUNDS Depreciation-Aquatic Equipmer 2 9506 99 000 -5333.64 2012 YE00315885 12/31/2012 3/12/2013 YE UR_ALL_FUNDS Depreciation-Aquatic Equipmer 2 9506 99 000 -5333.64 2012 YE00315885 12/31/2012 3/12/2013 YE UR_ALL_FUNDS Depreciation-Aquatic Equipmer 2 9506 99 000 -5096.13	2012	YE00315885	12/31/2012	3/12/2013	YE UR_ALL_FUNDS	Other Professional Services	2	8010		958	-4500.000	
2012 YE00315885	2012	YE00315885	12/31/2012	3/12/2013	YE UR_ALL_FUNDS	Supplies-Program	2	8103	21	092	-5669.000	
2012 YE00315885	2012	YE00315885	12/31/2012	3/12/2013	YE UR_ALL_FUNDS	Building Supplies	2	8413		092	-19149.110	
2012 YE00315885 12/31/2012 3/12/2013 YE UR_ALL_FUNDS New Equipment-Non-Depreciab 2 8521 21 420 -1700.00	2012	YE00315885	12/31/2012	3/12/2013	YE UR_ALL_FUNDS	Building Supplies	2	8413	21	998	-10916.000	
2012 YE00315885	2012	YE00315885	12/31/2012	3/12/2013	YE UR_ALL_FUNDS	New Equipment-Non-Deprecial	2	8521		092	-4000.000	
2012 YE00315885	2012	YE00315885	12/31/2012	3/12/2013	YE UR_ALL_FUNDS	New Equipment-Non-Deprecial	2	8521	21	420	-1700.000	
2012 YE00315885 12/31/2012 3/12/2013 YE UR_ALL_FUNDS Bank Service Charges 2 9404 99 198 -5664.12 2012 YE00315885 12/31/2012 3/12/2013 YE UR_ALL_FUNDS Depreciation-Land Improvemen 2 9501 99 000 -888852.17 2012 YE00315885 12/31/2012 3/12/2013 YE UR_ALL_FUNDS Depreciation-Motor Vehicles 2 9505 99 000 -48999.31 2012 YE00315885 12/31/2012 3/12/2013 YE UR_ALL_FUNDS Depreciation-Aquatic Equipmer 2 9506 99 000 -5333.64 2012 YE00315885 12/31/2012 3/12/2013 YE UR_ALL_FUNDS Amortization of Capital Leases 2 9536 99 098 -5096.13	2012	YE00315885	12/31/2012	3/12/2013	YE UR_ALL_FUNDS	Recognitions-Volunteers	2	9152		000	-1440.000	
2012 YE00315885 12/31/2012 3/12/2013 YE UR_ALL_FUNDS Depreciation-Land Improvemen 2 9501 99 000 -888852.17 2012 YE00315885 12/31/2012 3/12/2013 YE UR_ALL_FUNDS Depreciation-Motor Vehicles 2 9505 99 000 -48999.31 2012 YE00315885 12/31/2012 3/12/2013 YE UR_ALL_FUNDS Depreciation-Aquatic Equipmer 2 9506 99 000 -5333.64 2012 YE00315885 12/31/2012 3/12/2013 YE UR_ALL_FUNDS Amortization of Capital Leases 2 9536 99 098 -5096.13	2012	YE00315885	12/31/2012	3/12/2013	YE UR_ALL_FUNDS	Interest on other debt	2	9203	99	198	-161105.660	
2012 YE00315885 12/31/2012 3/12/2013 YE UR_ALL_FUNDS Depreciation-Motor Vehicles 2 9505 99 000 -48999.31 2012 YE00315885 12/31/2012 3/12/2013 YE UR_ALL_FUNDS Depreciation-Aquatic Equipmer 2 9506 99 000 -5333.64 2012 YE00315885 12/31/2012 3/12/2013 YE UR_ALL_FUNDS Amortization of Capital Leases 2 9536 99 098 -5096.13	2012	YE00315885	12/31/2012	3/12/2013	YE UR_ALL_FUNDS	Bank Service Charges	2	9404	99	198	-5664.120	
2012 YE00315885 12/31/2012 3/12/2013 YE UR_ALL_FUNDS Depreciation-Aquatic Equipmer 2 9506 99 000 -5333.64 2012 YE00315885 12/31/2012 3/12/2013 YE UR_ALL_FUNDS Amortization of Capital Leases 2 9536 99 098 -5096.13	2012	YE00315885	12/31/2012	3/12/2013	YE UR_ALL_FUNDS	Depreciation-Land Improvemen	2	9501	99	000	-888852.170	
2012 YE00315885 12/31/2012 3/12/2013 YE UR_ALL_FUNDS Amortization of Capital Leases 2 9536 99 098 -5096.13	2012	YE00315885	12/31/2012	3/12/2013	YE UR_ALL_FUNDS	Depreciation-Motor Vehicles	2	9505		000	-48999.310	
	2012	YE00315885	12/31/2012	3/12/2013	YE UR_ALL_FUNDS	Depreciation-Aquatic Equipmen	2	9506	99	000	-5333.640	
2012 YE00315885 12/31/2012 3/12/2013 YE UR ALL FUNDS Amortization of Capital Leases 2 9536 99 198 -1698.71	2012	YE00315885	12/31/2012	3/12/2013	YE UR_ALL_FUNDS	Amortization of Capital Leases	2	9536	99	098	-5096.130	
	2012	YE00315885	12/31/2012	3/12/2013	YE UR_ALL_FUNDS	Amortization of Capital Leases	2	9536	99	198	-1698.710	

Solution to Correct Fund 2 and 3 Net Asset Account Balances

- Change closing rules to retain project codes in Fund 2 and 3 for unrestricted net assets
- Change the net asset adjusting entry rules
- Publish step-by-step instructions
- Councils to make journal entries to adjust net asset account balances

PeopleSoft Information Updates



Questions